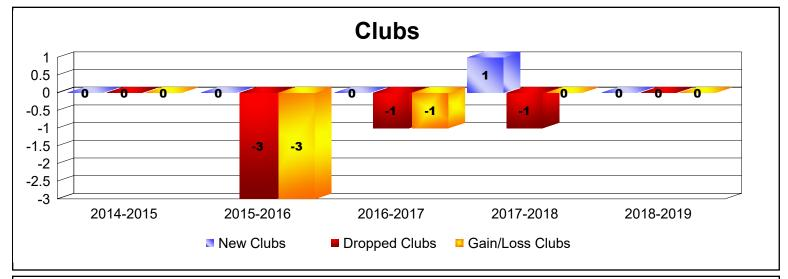
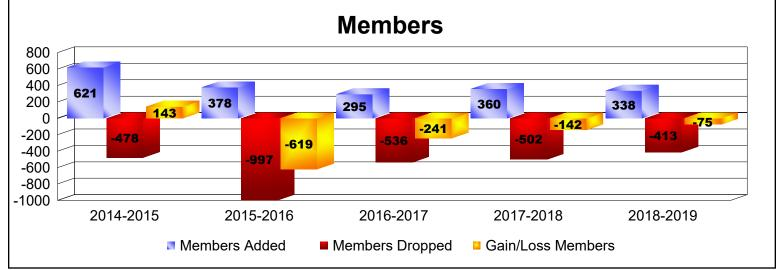
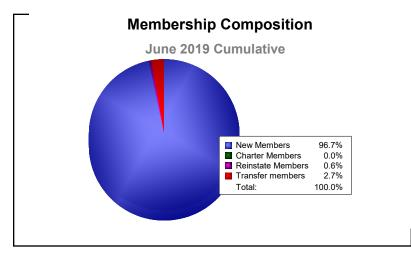
District 334 B

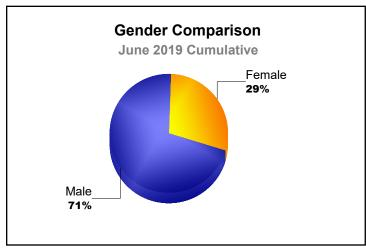
As of June 2019 Cumulative

Year	New Clubs	Dropped Clubs	Gain/ Loss Clubs	New Members	Charter Members	Reinstate Members	Transfer Members	Total Member Added	Total Members Dropped	Gain/ Loss Members
2014-2015	0	0	0	600	0	12	9	621	-478	143
2015-2016	0	-3	-3	367	1	5	5	378	-997	-619
2016-2017	0	-1	-1	261	0	21	13	295	-536	-241
2017-2018	1	-1	0	316	23	9	12	360	-502	-142
2018-2019	0	0	0	327	0	2	9	338	-413	-75
Average	0	-1	-1	374	5	10	10	398	-585	-187









MBR0065 Page 1 of 1 10/23/2019 1:29:18PM